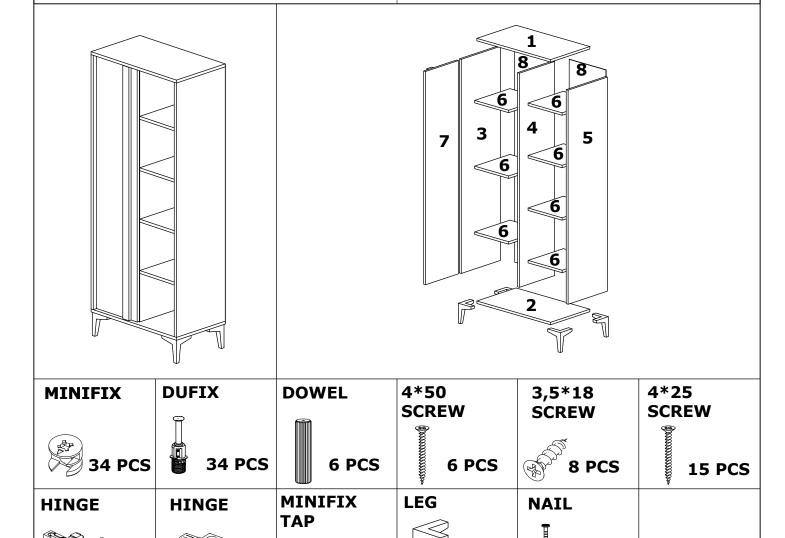
IRAZ BOOKSHELF

ASSEMBLY INSTRUCTIONS

50 PCS

4 PCS



Dear Customer.

2 PCS

This product you have purchased has been subjected to all tests and controls by us before it reaches you.

34 PCS

Even in this case, some parts may be damaged during transportation. In such cases, do not send the whole product back, only request the damaged part from us. The missing part will be sent to you immediately.

Before starting assembly, check all parts and accessories in the box according to the list. After making sure that the parts and accessories are intact, you can start assembly. Wipe each part with a damp cloth before starting assembly.

This product requires 2 (TWO) persons for installation.

Installation can be done in approximately 20 to 30 minutes.

2 PCS

If you have purchased more than one product, do not start the installation of the other product before the installation of one of the products is finished to avoid any confusion.

Never carry the products by rubbing. Carry 2 (two) people by lifting or disassembling the products.

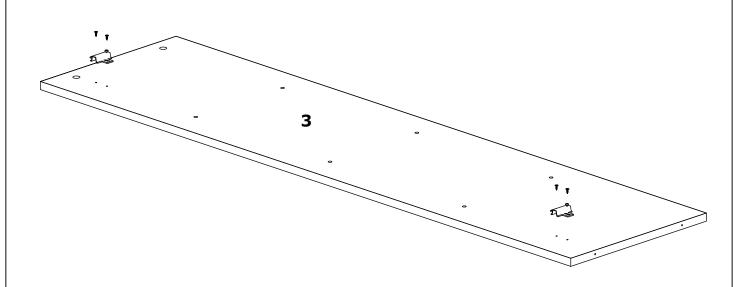
If you are going to carry the product for long distance transportation, please pack the product carefully. For product cleaning, it will be sufficient to wipe with a damp or soapy cloth or wipe with other cleaners.

Since the furniture is affected by extreme heat, cold and humidity, do not expose it directly to these factors.

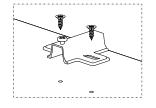
Do not use your furniture for other purposes.

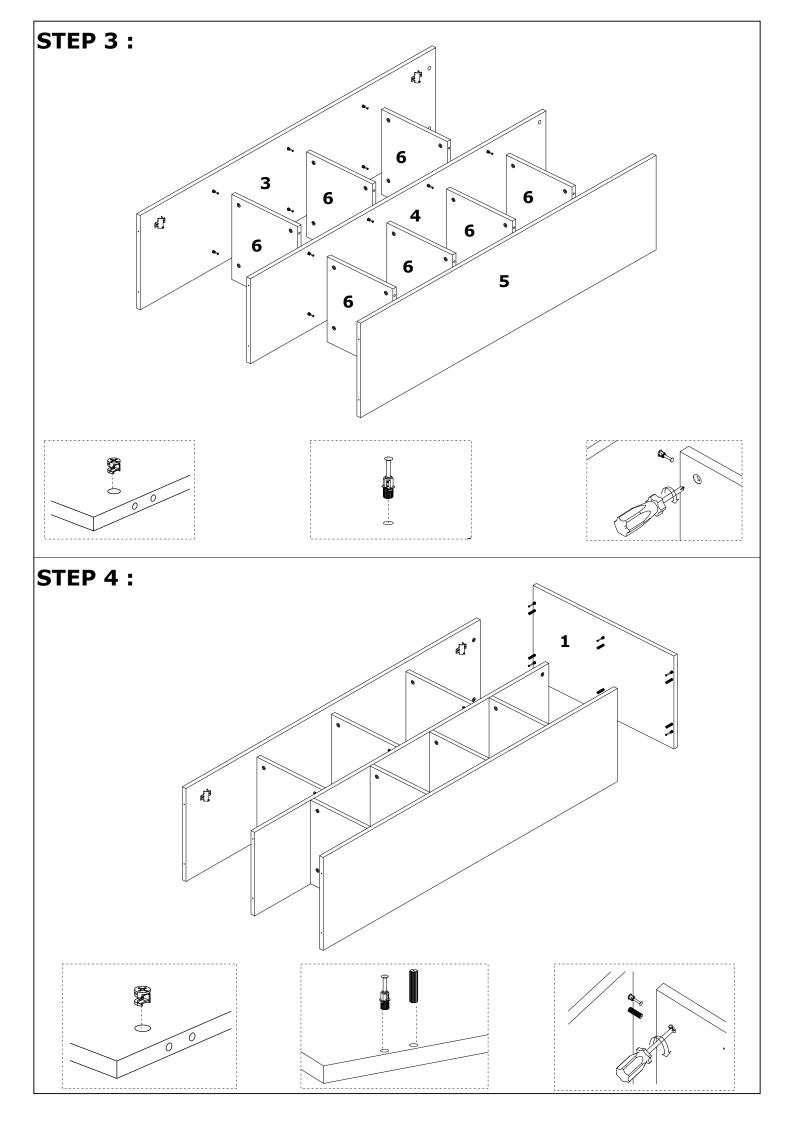
STEP 1:

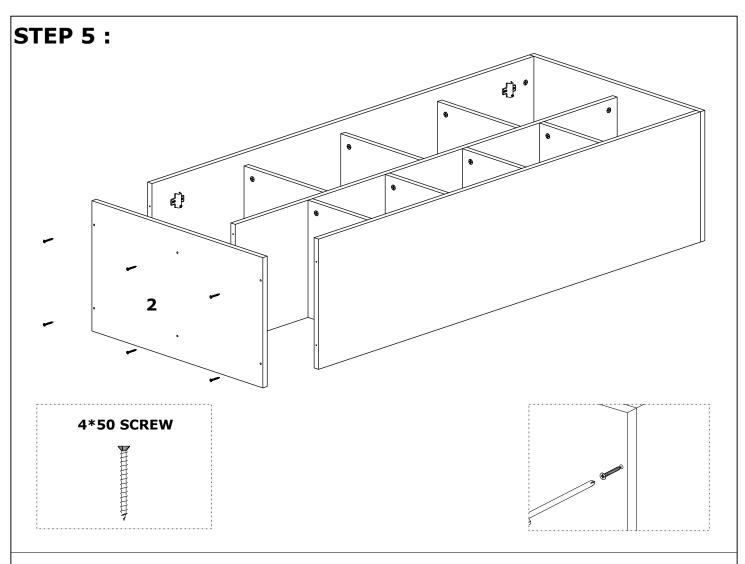
STEP 2:



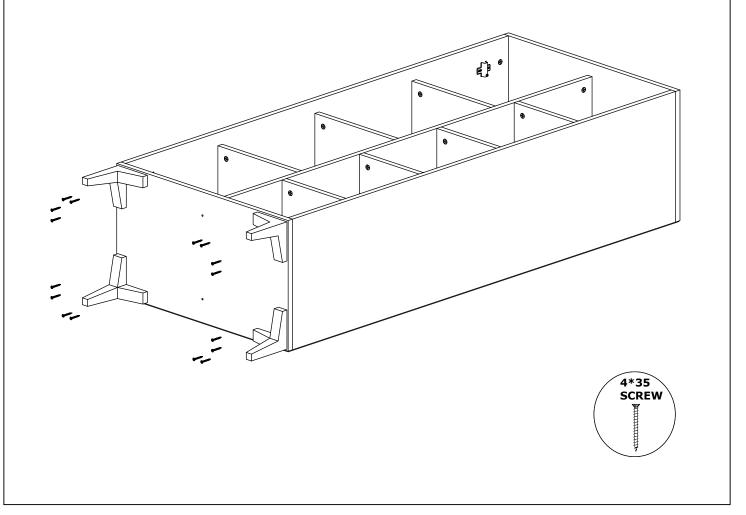












STEP 7: NAIL STEP 8:

